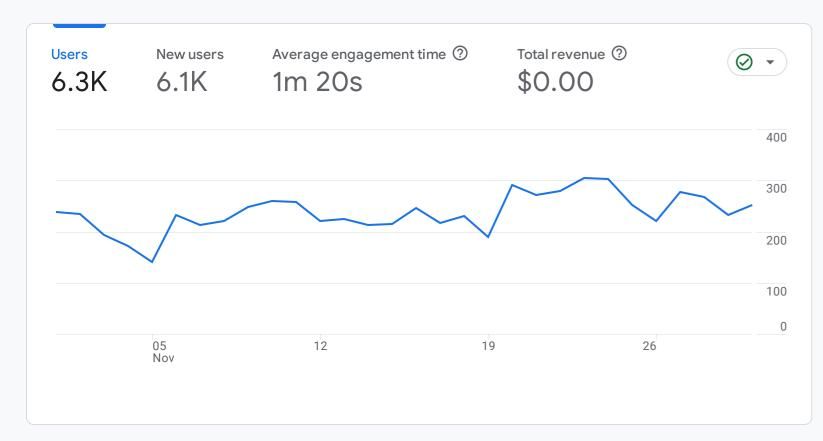
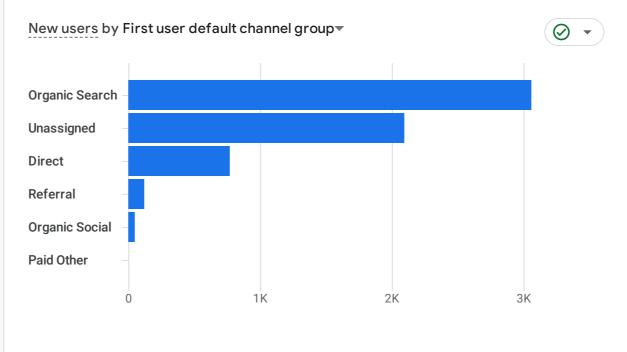
Al Ghandi Electronics ... Analytics Al Ghandi Electronics - GA4

A All Users Add comparison +

Reports snapshot



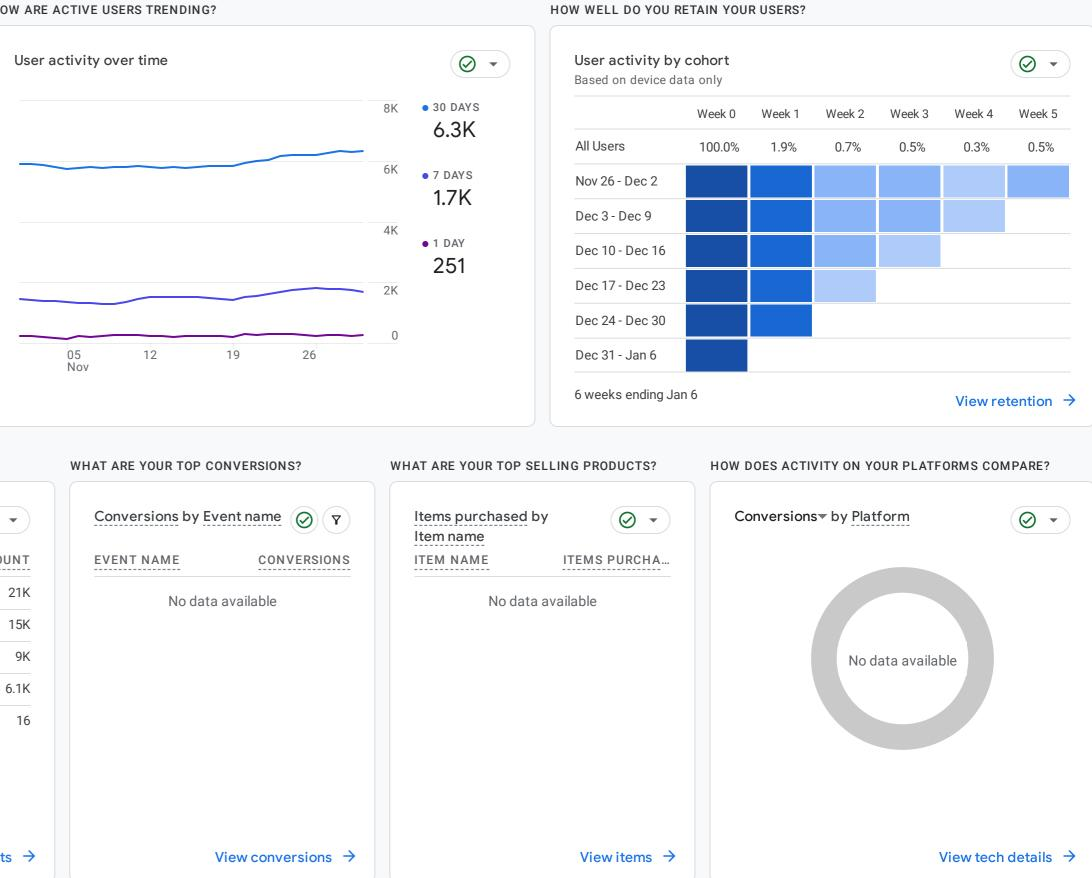
WHERE DO YOUR NEW USERS COME FROM?



Users - by Country

	✓ •	
COUNTRY	USERS	
United Arab Emirates	3.6K	
Saudi Arabia	316	
United States	295	
Pakistan	232	
India	217	
Egypt	206	
Iraq	109	

HOW ARE ACTIVE USERS TRENDING?



WHICH PAGES AND SCREENS GET THE MOST VIEWS?

Views by Page title and screen class	Ø •
PAGE TITLE AND SCREEN CLASS	VIEWS
AL GHANDI ELECTRONICS	21K
الكندي للإلكتر ونيات	3
अल गांधी इलेक्ट्रॉनिक्स	1
阿甘地电子	1

WHAT ARE YOUR TOP EVENTS?

View countries \rightarrow

EVENT NAME	EVENT COUNT	EVENT NAME
page_view	21K	No data availa
user_engagement	15K	
session_start	9К	
first_visit	6.1K	
timing_complete	16	
	View events \rightarrow	Viewo

View pages and screens \rightarrow

WHAT ARE YOUR TOP CAMPAIGNS?

Sessions▼ by Session default channel group▼	Ø •
SESSION DEFAULT CHANN	SESSIONS
Organic Search	5K
Unassigned	2.5K
Direct	1.3K
Referral	173
Organic Social	52
Paid Other	1

View user acquisition \rightarrow

View traffic acquisition \rightarrow